Taking Notes







Sometimes the teacher wants me to take notes.



Taking notes means writing down the important ideas.







I do not need to write down every word.







Sometimes the teacher writes the notes on the

(location*)



Then I need to copy the notes in my notebook.



I can read my notes again to help me remember.

*Indicate a place such as the chalkboard, the overhead projector, or the dry-erase board.

Taking a Test



Teachers give tests to find out what I have learned.



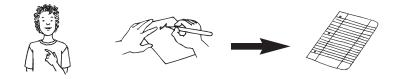




I may not know all the answers on the test.



It is okay to make a mistake.



I will try to write the answers on my paper.



It is important to answer the questions by myself.



I will try not to talk when I take the test.

Cheating



Teachers give tests to find out what I have learned.



It is important to answer the questions by myself.







I may not know all the answers on the test.





I will try not to look at other students' papers.







It is okay if I don't know all the answers.







I will try to take the test all by myself.

Others Are Working



All students try to work at school.







Students may be reading or writing.





They are looking at their work.





They are thinking about their work.



If I talk to them, I interrupt their work.








I will try not to talk to students who are working.

Inappropriate Talking



I will not say "


" at school.

(inappropriate words)

Joining a Work Group



Sometimes the teacher says "Find a partner."



I need to look around and choose someone to work with.



I can ask "Do you want to be my partner?"



Sometimes the teacher says "Get in groups of three."




I need to look for two people to work with.



I can say "Let's be a group."


Teacher's Signal







She will use a signal that looks like this. (Demonstrate signal.)



The signal reminds me to start working again.




I will try to watch for my teacher's signal.

*Indicate the appropriate behavior that the signal will address.

I Feel Sick at School



If I feel sick at school, I need to tell my teacher.



My teacher may send me to the nurse.



It is okay. The nurse will help me.



I might go home. I might go back to class.



It is important to tell my teacher when I feel sick at school.

I Eat My Own Food



At school we eat together in the cafeteria.





Each person has his or her own food.









Sometimes I ask people for their food.







People don't like it when I ask for their food.

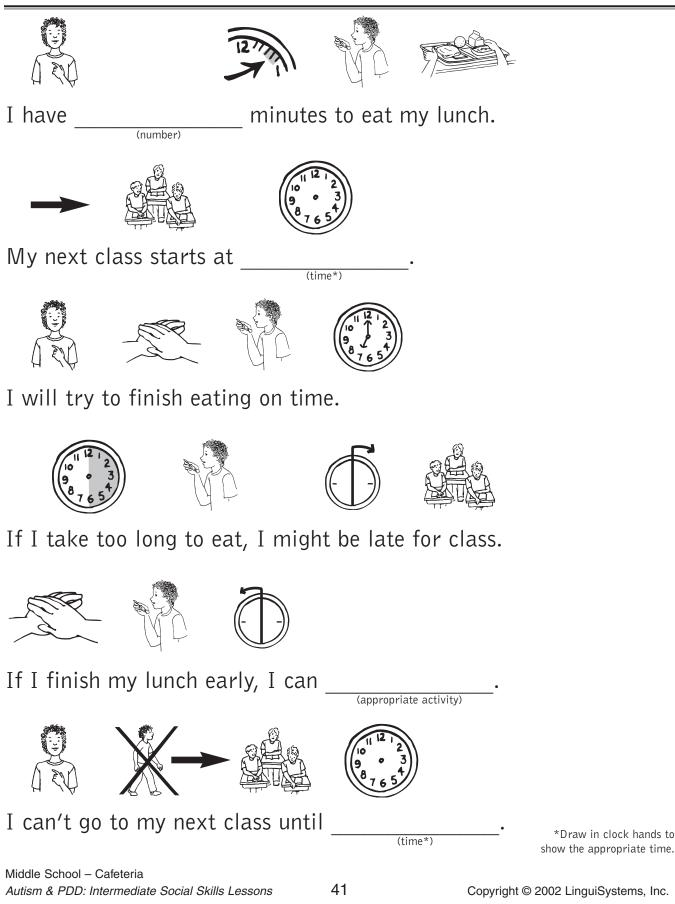


I will try to eat my own food at school.



I will try not to ask for other people's food.

Lunch



Copyright © 2002 LinguiSystems, Inc.

Vending Machines



My school has vending machines for drinks and snacks.



Sometimes I go to the vending machine too many times.





Sometimes I put my lunch money in the vending machine.

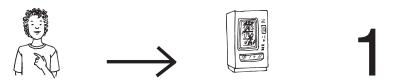






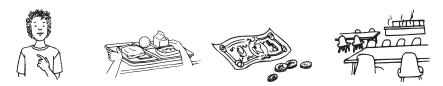


It is not healthy to eat all my food from the vending machine.




I can go to the vending machine one time for ____

(type of food)



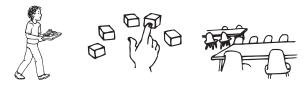
I will spend my lunch money in the cafeteria.

Lunch Choices



*Indicate lunch line choices (e.g., salad bar, baked potato bar, snack bar).

Joining Others at Lunch



I may choose any table for lunch.



I may sit in a different place every day.



After I get my food, I look for a place to sit.



Other students may be sitting at the table.



I need to ask them if I can sit down.



I need to ask "

?"

(appropriate request)

Joining Others at Lunch – Rejection



I want to sit with others. I ask "Can I sit here?"



Sometimes they say "No."



They may want someone else to sit there.



I can say "Okay."



Then I can look for another place to sit.





I will try not to be upset if others tell me "No."

Gym Class



At school I have gym on my schedule.



There may be many students in gym class.



We may exercise, run, or play games.



The coach is the teacher in gym class.



I will try to listen and follow the coach's directions.







I will try to do what the other students do.

Changing Clothes in Gym







I need to wear special clothes in gym.



I need to change my clothes in the locker room.



I will put my school clothes in my _____





(place*)

When gym class is finished, I can put my school clothes on again.




Then I put my gym clothes in my ____

(place*)

*Indicate any place the individual might put his/her clothes (e.g., locker, gym bag).

Adaptive P.E.






School Personnel



Things



Tracking Multiple Behaviors

Name _____

Date _____

Behavio	Behavior Behavior		Behavi	or	r Behavior		Behavior			
Time 1	Location	Time 1	Location	Time 1	Location	Time 1	Location	Time 1	Location	
Anteced	ent	Anteced	ent	Anteced	lent	Anteced	lent	Anteced	ent	
Consequ	uence	Consequ	uence	Conseq	uence	Conseq	Consequence		uence	
Time 2	Location	Time 2	Location	Time 2	Location	Time 2	Location	Time 2	Location	
Anteced	ent	Antecedent		Anteced	lent	Antecedent		Antecedent		
Consequ	Consequence		Consequence		Consequence		Consequence		Consequence	
Time 3	Location	Time 3	Location	Time 3	Location	Time 3	Location	Time 3	Location	
Anteced	ent	Anteced	ent	Antecedent		Antecedent		Antecedent		
Consequ	uence	Consequ	uence	Consequence		Consequence		Consequence		
Time 4	Location	Time 4	Location	Time 4	Location	Time 4	Location	Time 4	Location	
Antecedent		Antecedent		Antecedent		Antecedent		Antecedent		
Consequ	uence	Consequ	uence	Conseq	Consequence		uence	Consequence		

Tracking Multiple Behaviors Example

Name Zachary H.

Date _____ 4/12

Behavio	or	Behavi	or	Behavior		Behavior		Behavior	
Shouting	g Vulgar Language								
Time 1	Location	Time 1	Location	Time 1	Location	Time 1	Location	Time 1	Location
10:45 ам	classroom	8:30 ам	classroom						
Anteced	ent	Anteced	ent	Anteced	ent	Anteced	ent	Anteced	ent
leaving cl speech	lass for		?						
Consequ	uence	Consequ	uence	Conseq	uence	Conseq	uence	Consequ	uence
warning		warned; t	told "No"						
Time 2	Location	Time 2	Location	Time 2	Location	Time 2	Location	Time 2	Location
11:15 ам	classroom	10:15 ам	classroom						
Anteced	ent	Anteced	ent	Anteced	ent	Anteced	ent	Anteced	ent
	returning to class after speech ?								
Consequ	uence	Consequ	uence	Consequence		Consequence		Consequence	
loss of pi	ivilege	redirecte	d						
Time 3	Location	Time 3	Location	Time 3	Location	Time 3	Location	Time 3	Location
2:00 рм	classroom	1:30 рм	music class						
Anteced	ent	Anteced	ent	Antecedent		Antecedent		Antecedent	
leaving c go to PT			?						
Consequ	uence	Consequ	uence	Conseq	uence	Consequence		Consequence	
sent to se start over		loss of pi	rivilege						
Time 4	Location	Time 4	Location	Time 4	Location	Time 4	Location	Time 4	Location
Anteced	ent	Anteced	ent	Antecedent		Anteced	Antecedent		ent
Consequ	lence	Consequ	uence	Consequence		Consequence		Consequence	

Initial Behavior Analysis*

Name	Date
Setting	Activity
Name of Person Completing Form	
What happened just before the behavior occurred? _	
Describe the behavior.	
What was the consequence of the behavior?	
Date/Time Location No. of Occurrences	s Consequences

^{*} This form can be used for observing the same behavior several times in one day or for observation over several days.

Initial Behavior Analysis* Example

Name <u>Zachary H.</u>	Date
Setting <u>classroom</u>	Activity <u>N/A</u>
Name of Person Completing Form	
What happened just before the behavior occurred? _	
Unable to determine. Attention seeking?	
Describe the behavior. <u>vulgar language</u>	
What was the consequence of the behavior?	lo," redirected, loss of privilege

Date/Time	Location	No. of Occurrences	Consequences
10:45	classroom	111	warned 2x, told "No"
11:15	classroom	1	redirected
2:00	music class	11	warned 1x, loss of privilege

^{*} This form can be used for observing the same behavior several times in one day or for observation over several days.

Record of Progress

Name
Behavior
Social Skill Lesson
Date Social Skill Lesson Initiated

Intervention Chart

Baseline _____ (average # of occurrences in one day from *Initial Behavior Analysis*)

Lesson Read?			How often does the behavior occur?								
Day 1	Yes	No									
Day 2											
Day 3											
Day 4											
Day 5											
Day 6											
Day 7											
Day 8											
Day 9											
Day 10											

Record of Progress Example

Name	Zachary H.				
Behavior _	vulgar language				
Social Skill Lesson <u>Inappropriate Talking</u>					
Date Social Skill Lesson Initiated					

Intervention Chart

Baseline <u>6x/day</u> (average # of occurrences in one day from *Initial Behavior Analysis*)

Lesson Read?				How often does the behavior occur?						
Day 1	Yes X	No	1	/	1	1				
Day 2	x		0							
Day 3		X	1	1	1					
Day 4	x		0							
Day 5	x		0							
Day 6	x		0							
Day 7		X	0							
Day 8										
Day 9										
Day 10										

Tracking Form for Lessons – IndividualMiddle School						
Name						
Transitions Leaving Elementary School Date	Dress Code Date					
Leaving for School on Time Date	Emergency Drill Date	_				
New Bus Driver Date	Substitute Teacher Date					
New Bus Route Date	Speech Therapy Date					
New Seating Arrangement Date	Counseling Date	_				
Schedule Changes Date	Social Skills Buddy Date					
Leaving and Coming Back to the Classroom Date	Classroom Inclusion Date	_				
Bathroom Date	School Rules Date					
Hallway Crowds Date	Class Schedule Date					
Lockers Date	Raising My Hand Date					

Tracking Form for Lessons – Individual, continued

Name	
Classroom, continued	Cafeteria I Eat My Own Food Date
Homework Date	Date
□ I Forgot My Homework Date	Vending Machines Date
Taking Notes Date	Lunch Choices Date
Taking a Test Date	Joining Others at Lunch Date
Cheating Date	Joining Others at Lunch – Rejection Date
Others Are Working Date	Gym Gym Class Date
Inappropriate Talking Date	
Joining a Work Group Date	Changing Clothes in Gym Date
Teacher's Signal Date	Adaptive P.E. Date
□ I Feel Sick at School Date	

Tracking Form for Lesso	Middle School		
Names:			
Transitions			
Leaving Elementary School			
Leaving for School on Time			
New Bus Driver			
New Bus Route			
New Seating Arrangement			
Schedule Changes			
Leaving and Coming Back to the Classroom			
Bathroom			
Hallway Crowds			
Lockers			
Dress Code			
Emergency Drill			
Substitute Teacher			
Speech Therapy			
Counseling			
Social Skills Buddy			
Classroom			
Inclusion			
School Rules			
Class Schedule			
Raising My Hand			
Let the Teacher Talk			
Homework			
I Forgot My Homework			

Tracking Form for Lessons – Group, continued			Middle School			
Names:						
Classroom, continued						
Taking Notes						
Taking a Test						
Cheating						
Others Are Working						
Inappropriate Talking						
Joining a Work Group						
Teacher's Signal						
I Feel Sick at School						
Cafeteria						
I Eat My Own Food						
Lunch						
Vending Machines						
Lunch Choices						
Joining Others at Lunch						
Joining Others at Lunch – Rejection						
Gym						
Gym Class						
Changing Clothes in Gym						
Adaptive PE						

Overview of Lessons

Communication

Social Interactions Greeting Others Saying "Hi" to Siblings' Friends Smiling How to Shake Hands When to Shake Hands Joining a Conversation Listening to Others During a Conversation Ending a Conversation Talking to Children Staying on Topic Asking a Friend to Play Taking Turns in a Game Receiving a Compliment When to Hug How to Give a Hug Saving "I Love You" Using the Phone: Saying "Hello" and "Goodbye" Using the Phone: Taking a Message Feelings Feeling Happy Feeling Sad Feeling Angry Feeling Excited Feeling Disappointed Feeling Tired Feeling Upset Feeling Afraid **Social Problems** Inappropriate Greetings Obsessing on a Topic **Responding to Unkind Words Unfair Situations** Saying "No" to a Friend Saying "I'm Sorry" Others Are Upset with Me Repeating a Question Don't Touch Me Seeking Attention with Inappropriate Words When Others Fight Hearing "No" Laughing When Someone Falls Self-Talk

Controlling Behavior

Expressing Feelings Expressing Anxiety **Expressing Frustration** Expressing Anger **Expressing Sadness** Expressing Disappointment **Special Problems** Seeking Attention with **Inappropriate Actions** Inappropriate Drawings Inappropriate Laughing Running Away Stealing Taking Shoes Off Keeping Clothes On Leaving the Bathroom Naked Hands in Pants Touching Others **Touching Breasts** Making Others Repeat **Obsessive Collecting** Making Noises Whining Putting Things in My Mouth Licking **Aggressive Behaviors** Spitting Cursing Throwing **Breaking Things** Tearing Throwing Food Pinching Hitting Biting Scratching **Kicking** Head Butting Pushing Choking **Pulling Hair** Stomping on Feet Pulling Out Own Hair **Biting Self**

Healthy Habits

Being Healthy The Food Pyramid Exercise Cramming Food in My Mouth Eating Only One Food Eating off the Floor Overeating Drinking from My Own Glass **Taking Medicine** Other People's Medicine Scabs Blowing with No Tissue Chewing on Dirty Tissues Inhalants Marijuana Alcoholic Beverages Smoking **Health Care** Wearing Glasses A Cavity **Getting Braces** My Retainer Immunizations The Hospital Grooming Brushing Teeth Washing Hair Washing Hands Using Deodorant Wearing Socks Puberty **Developing Breasts** Wearing Bras Menstruation Sanitary Products My Changing Body (Boys) Hair on Legs and Underarms (Girls) Acne What Can I Do About Acne? Manners Picking My Nose **Biting My Nails** Passing Gas **Touching Myself** Adjusting Underwear

Middle School

Transitions Leaving Elementary School Leaving for School on Time New Bus Driver New Bus Route New Seating Arrangement Schedule Changes Leaving and Coming Back to the Classroom Bathroom Hallway Crowds Lockers Dress Code **Emergency Drill** Substitute Teacher Speech Therapy Counseling Social Skills Buddy Classroom Inclusion School Rules Class Schedule Raising My Hand Let the Teacher Talk Homework I Forgot My Homework **Taking Notes** Taking a Test Cheating Others Are Working Inappropriate Talking Joining a Work Group Teacher's Signal I Feel Sick at School Cafeteria I Eat My Own Food Lunch **Vending Machines** Lunch Choices Joining Others at Lunch Joining Others at Lunch - Rejection Gym Gym Class Changing Clothes in Gym Adaptive P.E.

Special Events & Activities

Changes in the Family New House Getting Ready for a New Baby Living with a New Baby New Mom New Dad Grandparent Comes to Stay Older Sibling Leaves Home Death in the Family Parents Divorce Shared Custody Step-Family **Boyfriend Moves In** Girlfriend Moves In In-Home Trainer Showing Respect to Adults Waking Up at Night **Special Events** Going to a Wedding Visiting a Nursing Home **Daylight Savings Time** Storms **Electricity Goes Out** New Pet Pet to Vet Pet Dies **Community Events** Volunteering to Help Private Lessons Team Sports Day Camp Going to a Movie Camping Out: The Tent Camping Out: The Campfire Camping Out: Safety Rules **Table Manners** Going Out to Eat: Sit-Down Restaurant Going Out to Eat: Fast-Food Restaurant Going Out to Eat: Cafeteria Going Out to Eat: Buffet Out of Town Trip: Journey by Car Out of Town Trip: The Hotel Out of Town Trip: A Different House

- Fouse, B. and Wheeler, M.A. *Treasure Chest of Behavior Strategies for Individuals with Autism*. Arlington, TX: Future Horizons, Inc., 1997.
- Frith, U. Autism: Explaining the Enigma. Oxford, England: Blackwell, 1989.
- Grandin, T. Thinking in Pictures. New York: Doubleday, 1995.
- Gray, C. (ed.). *The Morning News*. Newsletter available by subscription through Jenison Public Schools, Jenison, MI. (To order, call 616-457-8955.)
- Gray, C. The New Social Story Book. Arlington, TX: Future Horizons, 1994.
- Harrington, K. For Parents and Professionals: Autism. E. Moline, IL: LinguiSystems, Inc., 1998.
- Harrington, K. For Parents and Professionals: Autism in Adolescents & Adults. E. Moline, IL: LinguiSystems, Inc., 2000.
- Hodgdon, L.A. *Solving Behavior Problems in Autism: Improving Communication with Visual Strategies.* Troy, MI: Quirk Roberts Publishing, 1999.
- Hodgdon, L.A. Visual Strategies for Improving Communication. Volume 1: Practical Supports for School and Home. Troy, MI: Quirk Roberts Publishing, 1995.
- Koski, P.S. Autism & PDD: Picture Stories and Language Activities. E. Moline, IL: LinguiSystems, Inc., 1998.
- Quill, K.A. *Do-Watch-Listen-Say: Social and Communication Intervention for Children with Autism.* Baltimore: Paul Brookes Publishing Co., 2000.
- Reese, P.B. and Challenner, N.C. *Autism & PDD: Adolescent Social Skills Lessons*. E. Moline, IL: LinguiSystems, Inc., 2001.
- Reese, P.B. and Challenner, N.C. *Autism & PDD: Primary Social Skills Lessons.* E. Moline, IL: LinguiSystems, Inc., 1999.
- Richard, G.J. The Source for Autism. E. Moline, IL: LinguiSystems, Inc., 1997.
- Rollins, P., Wambacq, I., Dowell, D., Mathews, L., and Reese, P.B. "An Intervention Technique for Children with Autistic Spectrum Disorder: Joint Attention Routines." *Journal of Communication Disorders*, Vol. 31, 1998, pp. 181-193.

Writing with Symbols. Solana Beach, CA: Mayer-Johnson, 2000.